UNITED STATES SECURITIES AND EXCHANGE COMMISSION Washington, D.C. 20549

FORM 8-K

CURRENT REPORT PURSUANT TO SECTION 13 OR 15 (d) OF THE SECURITIES EXCHANGE ACT OF 1934

Date of report (Date of earliest event reported): December 2, 2022 THE ALLSTATE CORPORATION

(Exact name of registrant as specified in its charter)

Delaware (State or other jurisdiction of incorporation) 1-11840 (Commission File Number) **36-3871531** (IRS Employer Identification No.)

3100 Sanders Road, Northbrook, Illinois 60062

(Address of principal executive offices) (Zip Code)

Registrant's telephone number, including area code (847) 402-5000

Check the appropriate box below if the Form 8-K filing is intended to simultaneously satisfy the filing obligation of the reg	istrant under any of the following provisions:	
□ Written communications pursuant to Rule 425 under the Securities Act (17 CFR 230.425) □ Soliciting material pursuant to Rule 14a-12 under the Exchange Act (17 CFR 240.14a-12) □ Pre-commencement communications pursuant to Rule 14d-2(b) under the Exchange Act (17 CFR 240.14d-2(b)) □ Pre-commencement communications pursuant to Rule 13e-4(c) under the Exchange Act (17 CFR 240.13e-4(c))		
Securities registered pursuant to Section 12(b) of the Act:		
Title of each class	Trading Symbols	Name of each exchange on which registered
Common Stock, par value \$0.01 per share	ALL	New York Stock Exchange Chicago Stock Exchange
5.100% Fixed-to-Floating Rate Subordinated Debentures due 2053	ALL.PR.B	New York Stock Exchange
Depositary Shares represent 1/1,000th of a share of 5.625% Noncumulative Preferred Stock, Series G	ALL PR G	New York Stock Exchange
Depositary Shares represent 1/1,000th of a share of 5.100% Noncumulative Preferred Stock, Series H	ALL PR H	New York Stock Exchange
Depositary Shares represent 1/1,000th of a share of 4.750% Noncumulative Preferred Stock, Series I	ALL PR I	New York Stock Exchange
Indicate by check mark whether the registrant is an emerging growth company as defined in Rule 405 of the Securities A (§240.12b-2 of this chapter).	ct of 1933 (§230.405 of this chapter) or Rule	12b-2 of the Securities Exchange Act of 1934
	Emerging growth company	
If an emerging growth company, indicate by check mark if the registrant has elected not to use the extended transition period for 13(a) of the Exchange Act.	or complying with any new or revised financial a	accounting standards provided pursuant to Section

Section 7 - Regulation FD

Item 7.01. Regulation FD Disclosure.

The Registrant's special topic investor presentation for December 2022 is posted on all state investors.com and attached hereto as Exhibit 99 which is incorporated herein by reference. This exhibit is furnished and not filed, pursuant to Instruction B.2 of Form 8-K.

Section 9 - Financial Statements and Exhibits

Item 9.01. Financial Statements and Exhibits.

(d) Exhibits

Exhibit No. Description

99 The Registrant's special topic investor presentation for December 2022

104 Cover Page Interactive Data File (formatted as inline XBRL).

SIGNATURES

Pursuant to the requirements of the Securities Exchange Act of 1934, the registrant has duly caused this report to be signed on its behalf by the undersigned hereunto duly authorized.

THE ALLSTATE CORPORATION

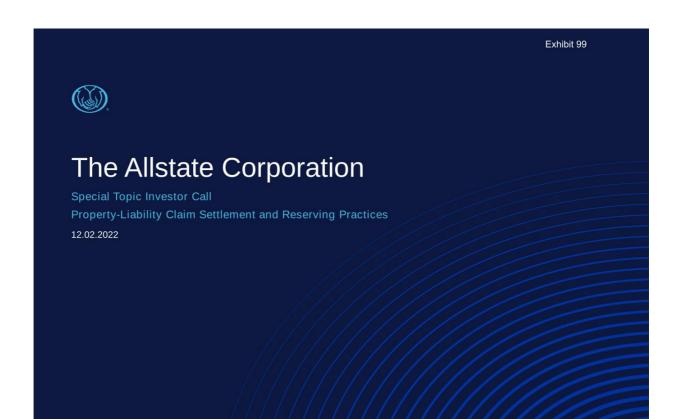
(Registrant)

By: Name:

Title:

/s/ Daniel G. Gordon
Daniel G. Gordon
Vice President, Assistant General
Counsel and Assistant Secretary

December 2, 2022 Date:



Forward-looking Statements and Non-GAAP Financial Information

This presentation contains forward-looking statements and information. This presentation also contains non-GAAP measures that are denoted with an asterisk. You can find the reconciliation of those measures to GAAP measures within our most recent earnings release and investor supplement.

Additional information on factors that could cause results to differ materially from this presentation is available in the 2021 Form 10-K, Form 10-Q for September 30, 2022, our most recent earnings release, and at the end of these slides. These materials are available on our website, www.allstateinvestors.com, under the "Financials" link.

The Allstate Corporation 2022



Allstate's Strategy To Increase Shareholder Value

Increase Personal Property-Liability market share







Leveraging Allstate brand, customer base and capabilities



Allstate

Allstate.

Expand Protection Services





Allstate.







Avail



Property-Liability Claim Settlement and Reserving Practices

- · Claims capabilities are key to value creation
- Allstate has a highly effective and efficient claim organization
- Allstate's loss estimates and claim reserve liabilities use consistent practices
- Increases in prior year claim reserves in 2022 largely reflect subrogation payments to other insurers and higher bodily injury losses for third party claimants

The Allstate Corporation 2022

Claims Practices Are Key To Value Creation, Customer Satisfaction and Retention

Insurance underwriting generated an average of \$1.5 billion, or \sim 65%, of adjusted net income from 2015 – 2019, prior to the pandemic, primarily from auto and homeowners insurance

Contribution to Adjusted Net Income⁴

Historically 69 cents of every dollar in premiums earned are used to settle claims

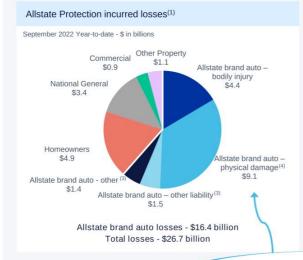
(\$ in billions)	Income / (Loss)*		(% of Premiums)				
	2015 – 2019 (Average)	2022(1)	2015 – 2019	2022(1)			
Insurance underwriting ⁽²⁾	\$1.5	\$(1.3)	69.1%	82.6%			
- Auto insurance	0.8	(1.5)	70.5	86.1			
- Homeowners insurance	0.6	0.4	63.8	69.9			
- Other ⁽³⁾	0.1	(0.2)					
Property-Liability net investment income ⁽⁴⁾	1.0	1.3					
Protection Services		0.1		Underwriting results through first 9 months of 2022 have b			
Health and Benefits	0.1	0.2			challenged, primarily in auto insurance, with significantly hig		
Corporate and Other ⁽⁵⁾	(0.3)	(0.2)		cl	claims costs as a percentage earned premiums		
Total	2.3	0.1					

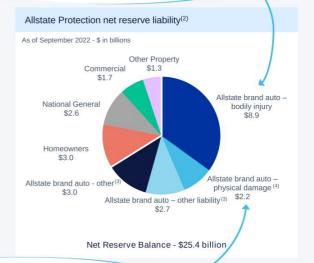
The Allstate Corporation 2022

⁽ii) 2022 results are through year-to-date September (iii) Excludes the amortization of purchased intangibles and reflects after-tax underwriting income assuming an effective tax rate of 21% for 2018-2022 and 35% for 2017 and prior; 2015 was not restated for pension accounting change (iii) Other includes other personal lines, commercial lines, other business lines, Answer Financial and Run-Off Property-Liability (iii) Assumes effective tax rate of 21% for 2018-2022 and 35% for 2017 and prior (iii) Corporate and Other primarily includes adjusted net income from the corporate and other segment and non-controlling interest income (loss)

Auto Physical Damage and Bodily Injury Losses Represent Largest Components of Incurred Losses and Reserve Liabilities







Physical damage losses make up 55% of Allstate brand auto losses but a smaller proportion of net reserves since 75% of ultimate losses are paid within 3 months

The Allstate Corporation 2022

⁽ii) Allstate Protection incurred losses including catastrophes (i2) Allstate Protection total reserves net of recoverables (iii) Allstate brand auto other liability reflects under-insured and un-insured motorist coverage; Allstate brand auto other reflects primarily first part medical coverages (ii) Allstate brand auto physical damage includes property damage, collision and comprehensive coverages combined

Allstate Has a Highly Effective and Efficient Claims Organization

Effective and efficient claims organization handles in excess of 6 million auto and homeowners insurance claims annually with a high degree of customer satisfaction

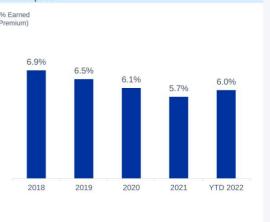
Advanced analytics and decision support tools enable reduced claims expense as a percentage of earned premium

Claims operating statistics

Auto Insurance	5.3
- Physical Damage	3.3
- Third Party Bodily Injury	0.3
Homeowners Insurance	0.9
- Non-Catastrophe	0.4
- Catastrophe	0.5

Claims Personnel (9/30/22)	
North America	14,234
Outside North America	2,460
Staff Counsel	1,392





The Allstate Corporation 2022

⁽ii) Reflects U.S. claims notice counts reported in 2021 from Allstate brand only (iii) Property-Liability claims expense ratio incorporates incurred loss adjustment expenses, net of reinsurance, excluding allocated claims expenses and catastrophes

Auto Physical Damage Claims Processes Designed for Effectiveness and Efficiency



CLAIMS CAPABILITIES

 Physical damage loss costs to repair or replace customers' autos and pay for damage to 3rd party property account for 55% of total Allstate brand auto loss costs

- Total losses requiring car replacement account for 45% of 1st party physical damage costs. As a result, the increase in used car
 prices from 2019-2022 significantly reduced underwriting profit
- Losses handled by 3rd party's primary insurer can require Allstate to pay a share of losses (subrogation)
- Over 85% of 1st party and 50% of 3rd party ultimate losses are paid within 3 months after first notice of loss
- · Advanced technology and analytics enhance outcomes
 - o Innovations such as QuickFoto Claim® and Virtual Assist® enable claims to be resolved quickly, accurately with lower expenses
 - o Predictive modeling at first notice assists in optimizing repair / replace decisions
- · Strategic partnerships and process design also help control costs
 - o Good Hands® Repair Network of over 4,300 shops helps reduce repair costs and increase customer satisfaction
 - o Allstate's scale also enables strategic partnerships with repair facilities, parts suppliers and rental car companies

The Allstate Corporation 2022

Auto Bodily Injury Claims Are Complicated, Requiring Multiple Years to Resolve

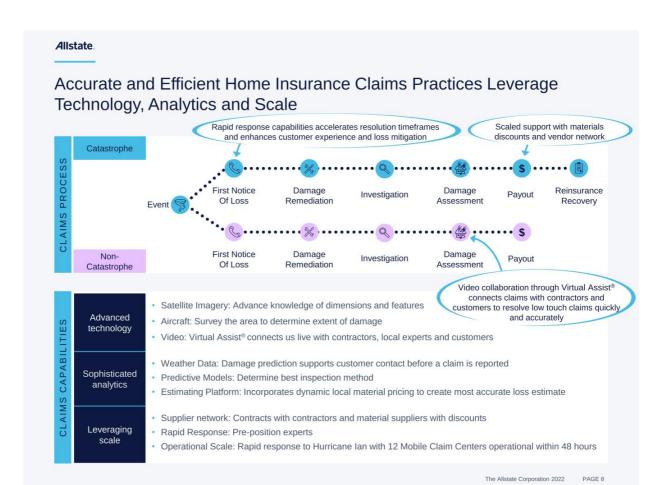


- Third party bodily injury claims account for 27% of Allstate brand auto loss costs
 - o Medical treatments and liability assessments develop over multiple years requiring ~4 years for 80% of ultimate liability to be paid
 - Severity of auto accidents increased beginning in 2020 and has persisted through 2022, raising medical costs and resulting in more complicated or litigated settlements
- Process designed to expeditiously settle claims at appropriate amounts
 - Predictive modeling at first notice of loss enhances ability to detect injury exposure to facilitate early engagement, particularly on 3rd party claims
 - Proactive outreach to claimants helps manage total costs incurred and reduce need for litigation
 - o Accident investigation collects information to support settlement or litigation
- o Analytical models ensure claims get proper oversight and support decisions to settle or defend litigation
- · In-house experts

CLAIMS CAPABILITIES

- Staff medical doctors provide a clinical review of complex medical records
- Fraud indicators are flagged and prioritized for further investigation
- Expert staff legal organization combined with technical and medical intelligence provide a vigorous defense of litigated matters

The Allstate Corporation 2022 PAGE 7



Loss Reserving Is Iterative With Strong Governance and Oversight



Comprehensive Governance and Controls to Ensure Adequate Reserves

Casualty Actuarial Society and American Academy of Actuaries establish professional standards

Extensive data and analytics

Management oversight

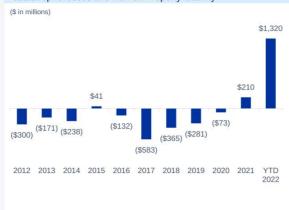
The Allstate Corporation 2022

Claim Reserve Liability Changes Have Usually Positively Impacted Reported Income

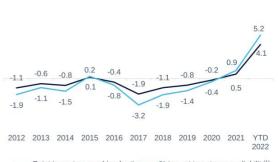
Historical reserve position has been redundant with average prior year reserve releases of ~\$190 million over the ten year period 2012 – 2021, excluding catastrophes

Prior year reserve reestimates are generally a small percentage of net reserve liability and impact on the combined ratio; 2022 impact is greater at 5.2% and 4.1 point impact, respectively

Property-Liability prior year reserve reestimates, excluding catastrophe losses and Run-off Property-Liability



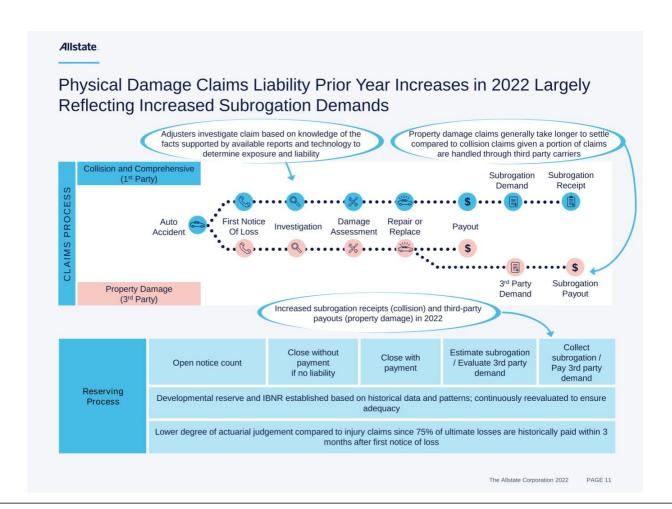
Impact of Property-Liability prior year reserve reestimates, excluding catastrophe losses and Run-off Property-Liability



Point impact on combined ratio ── % impact to net reserve liability⁽¹⁾

(1) Reflects % impact of prior year reserve reestimates, excluding catastrophes, divided by Allstate Protection net reserve liabilit

The Allstate Corporation 2022



Physical Damage Loss Costs Impacted by Rising Inflation

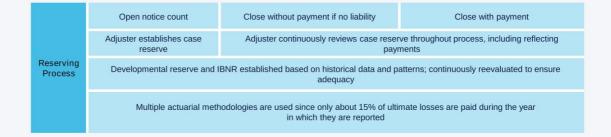


Physical Damage Adverse Prior Year Reserve Development in First Half of 2022



Bodily Injury Claims Estimates Use Multiple Actuarial Methodologies



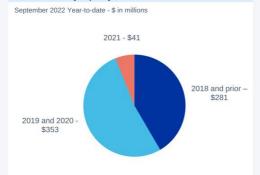


The Allstate Corporation 2022

Bodily Injury Prior Year Reserves Strengthened in Response to Accelerating Loss Trends

Claims are evaluated based on available data and information that incorporates medical treatment, non-medical damages and attorney costs

All state brand auto bodily injury $^{\!(1)}$ prior year reserve reestimates by report year



Prior year reserve reestimates - \$675 million

Reserving actions in 2022 were responsive to adverse development trends across multiple prior report years

(1) Reflects Allstate brand auto excluding Esurance and Canada

All state brand bodily injury $^{(1)}$ reserve evaluation

Methodologies

Paid Loss Development

Incurred Loss Development

Paid Loss Bornhuetter-Ferguson

Incurred Loss Bornhuetter-Ferguson

Berquist-Sherman Techniques

Evaluation Elements

Actual Paid and Case Reserve

Trends

% Pending Composition and Settlement Rate

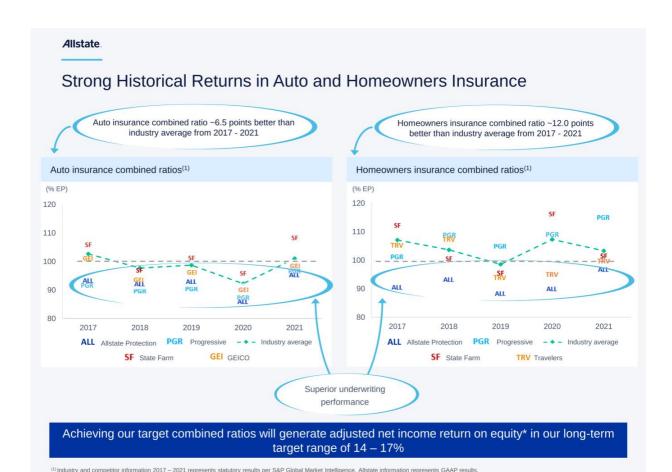
Claims Segmentation - Injury Type, Accident Type, Attorney Involvement

State and Sub-State Analysis

External Indices

External experts, including our Appointed Actuary and Independent Auditors, generally consider similar methods but may aggregate data differently (eg, accident year vs report year) to develop alternative perspectives

The Allstate Corporation 2022



The Allstate Corporation 2022



Forward-looking Statements

This presentation contains "forward-looking statements" that anticipate results based on our estimates, assumptions and plans that are subject to uncertainty. These statements are made subject to the safe-harbor provisions of the Private Securities Litigation Reform Act of 1995. Forward-looking statements do not relate strictly to historical or current facts and may be identified by their use of words like "plans," "seeks," "expects," "will," "should," "anticipates," "estimates," "intends," "believes," "likely," "targets" and other words with similar meanings. These statements may address, among other things, our strategy for growth, catastrophe, exposure management, product development, investment results, regulatory approvals, market position, expenses, financial results, litigation, and reserves. We believe that these statements are based on reasonable estimates, assumptions and plans. Forward-looking statements speak only as of the date on which they are made, and we assume no obligation to update any forward-looking statements as a result of new information or future events or developments. In addition, forward-looking statements are subject to certain risks or uncertainties that could cause actual results to differ materially from those communicated in these forward-looking statements. Factors that could cause actual results to differ materially from those expressed in, or implied by, the forward-looking statements include risks related to:

Insurance and Financial Services (1) unexpected increases in claim frequency and severity; (2) catastrophes and severe weather events; (3) limitations in analytical models used for loss cost estimates; (4) price competition and changes in regulation and underwriting standards; (5) actual claims costs exceeding current reserves; (6) market risk and declines in credit quality of our investment portfolio; (7) our subjective determination of fair value and amount of credit losses for investments; (8) our participation in indemnification programs, including state industry pools and facilities; (9) inability to mitigate the impact associated with changes in capital requirements;

(10) a downgrade in financial strength ratings;

<u>Business</u>, <u>Strategy and Operations</u> (11) competition in the industries in which we compete and new or changing technologies; (12) implementation of our transformative growth strategy; (13) our catastrophe management strategy; (14) restrictions on our subsidiaries' ability to pay dividends; (15) restrictions under terms of certain of our securities on our ability to pay dividends or repurchase our stock; (16) the availability of reinsurance at current levels and prices; (17) counterparty risk related to reinsurance; (18) acquisitions and divestitures of businesses; (19) intellectual property infringement, misappropriation and third-party claims;

Macro, Regulatory and Risk Environment (20) conditions in the global economy and capital markets, including the economic impacts from the recent military conflict between Russia and Ukraine; (21) a largescale pandemic, the occurrence of terrorism, military actions, or social unrest; (22) the failure in cyber or other information security controls, as well as the occurrence of events unanticipated in our disaster recovery processes and business continuity planning; (23) changing climate and weather conditions; (24) restrictive regulations and regulatory reforms, including limitations on rate increases and requirements to underwrite business and participate in loss sharing arrangements; (25) losses from legal and regulatory actions; (26) changes in or the application of accounting standards; (27) loss of key vendor relationships or failure of a vendor to protect our data confidential and proprietary information, or personal information of our customers, claimants or employees; (28) our ability to attract, develop and retain talent; and (29) misconduct or fraudulent acts by employees, agents and third parties.

Additional information concerning these and other factors may be found in our filings with the Securities and Exchange Commission, including the "Risk Factors" section in our most recent annual report on Form 10-K.

The Allstate Corporation 2022